EMERGENCY ALARMS

Short Quick Blasts: EVACUATE FAST Long Slow Pace: SHELTER IN PLACE 10 Second Blast: DANGER HAS PASSED

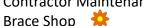
Evacuate Fast go to



Shelter in Place find



Contractor Maintenance Shop



Warehouse 🔅



Only open during Day Shift



EMERGENCY NUMBERS

INTERNAL: 155

EXTERNAL: 813-627-2911

- Report ALL emergencies to the phone numbers above.
- The SPO is the Incident Commander and will direct Control Room Operators to call 911 when necessary.
- Bayside Team Members are trained to respond to medical emergencies, fires, chemical spills, and confined space emergencies.

Key Personnel Contact Information

Control Room

Internal 72929/72829 External (813) 627-2901/2902

Superintendent Plant Ops

Internal 72915 External (813) 627-2915

Maintenance Planning

Internal 72924/72925 External (813) 627-2924/2925

Safety Professional

Internal 72880 External (813) 627-2880

Environmental Coordinator

Internal 72886 External (813) 627-2886

Nurse Station

 Bayside
 Internal
 72986

 External
 (813) 627-2986

 Big Bend Internal
 56943

 External
 (813) 630-6943



BAYSIDE POWER STATION

3602 Port Sutton Road Tampa, FL 33619



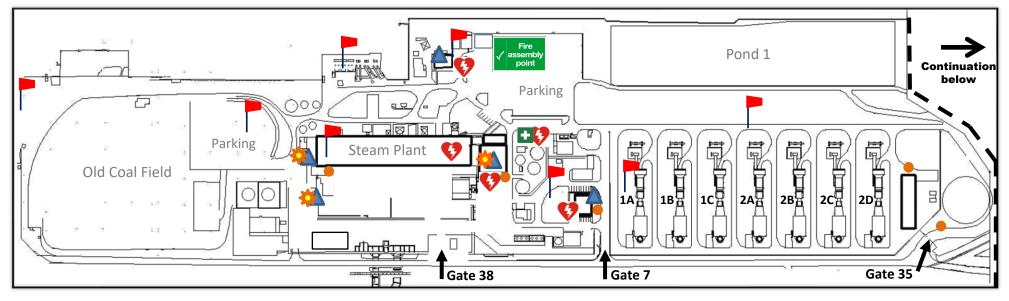
Safety begins with YOU!

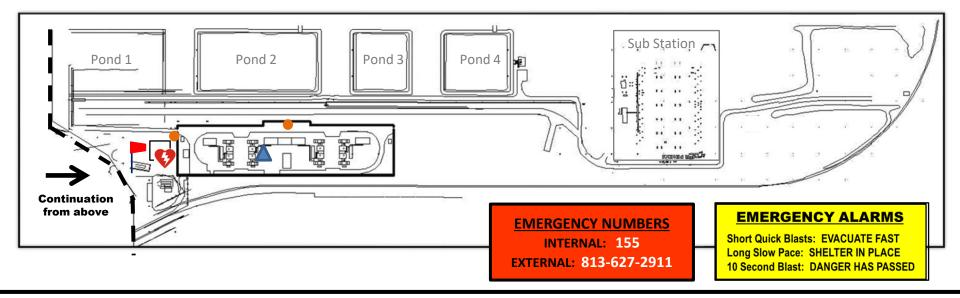
Safety Reminders



BAYSIDE POWER STATION KEY LOCATION MAP

















Shelter in Place



Day Shift Only Shelter in **Place**



Fire Assembly



Smoke in **Designated Smoking Areas Only**